


# Lifting/lowering valves type HSV

The lifting/lowering valves type HSV are intended for the control of lifting equipment utilizing single acting cylinders. This valve combines the functions of a solenoid actuated 2/2-way directional seated valve for lowering the lifted load, a pressure limiting valve for limiting the permissible load and the option for either an adjustable throttle limiting the lowering rate or a 2-way flow control valve enabling a rather constant lowering rate independent of the lifted load.

Additionally there is a check valve preventing unintended lowering of the load.

The valves are designed for direct pipe connection but may be mounted

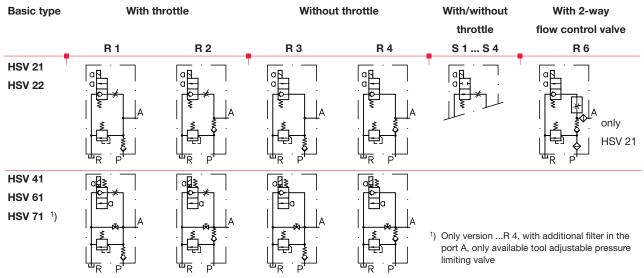
on customer furnished manifolds as well.



## Basic types and general parameters

Basic type	Flow	Oper. pressure	Tapped ports (BSPP)	
and size	Q <sub>max</sub> (lpm)	p <sub>max</sub> (bar)	Р	A, R
HSV 21	20	315	G 3/8	G 3/8
HSV 22	30	315	G 3/8	G 1/2
HSV 41	40	400	G 1/2	G 1/2
HSV 61	60	350	G 1/2	G 1/2
HSV 71 <sup>1</sup> )	120	315	G 3/4	G 3/4

## Symbols



## Solenoid voltage

- 12V DC, 24V DC, 230V AC 50/60 Hz
- Other voltage on request
- $\bullet$  Versions conforming ATEX only type HSV 21 and HSV 22

## Additional versions

Twin version of the lifting/lowering valve for two single acting consumers (type HZV 2 ..)

## Order examples

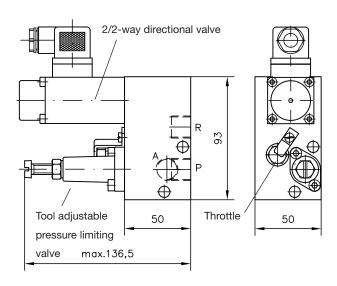
## HSV 21 - R4R - 150 - G24

Lifting/lowering valve type HSV, size 21, flow pattern R 4 without throttle, (manually adjustable pressure limiting valve, coding R) set to 150 bar, solenoid voltage 24V DC

#### Dimensions

Type HSV 21-.. and HSV 22-..

(see order example)



Туре	н	т	T1 max.	m (kg)
HSV 41	112	50	140	2.2
HSV 61	100	63	166.5	2.5
HSV 71	100	80	160	3.1

## **Additional information**

D 7813, D 7833	
D 6905 B	

HSV 41 - R2 - 220 - WG230

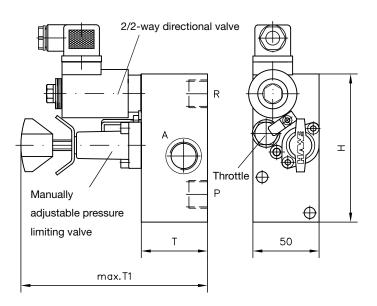
Lifting/lowering valve type HSV, size 41, with flow pattern R 2, tool adjustable pressure limiting valve (set to 220 bar), solenoid voltage 230V AC 50/60 Hz

• Plug with LED, improving EMC, or with economy circuit

(see also section "Additional information")

#### Type HSV 41-.., HSV 61-.. and HSV 71-..

(see order example)



 See also "Turn-key solution out of the modular system" (Devices for explosion hazardous areas, conforming ATEX)

For page and section of the devices additionally listed, see type index